

white glass orbs creating an echoed glow of light via the illusion of mirrored reflections.

#### Echo - 4 Piece Cluster

Lamp & Shade

<u>Dimensions cm</u> H 115cm x W 82cm x D 82cm

<u>Dimensions inch</u> H 42.5in x W 32.2in x D 32.2in

<u>Material</u> Glass + Brass

Weight 6 kg/ 13.2 lb

<u>Finishes - metal</u>
Brushed Brass, Brushed Nickel
Blackened Steel

Suspension
2m/79in Cable

2m/79in. Cable - Black

Canopy
White Finish,
Dia 48cm/ 18.8in x 3cm/ 1.3in
Bespoke colours available.
Can be inset or surface mounted.

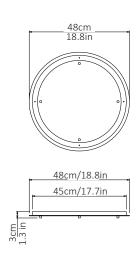
<u>Driver</u> Dimmable driver included. 240V Illumination

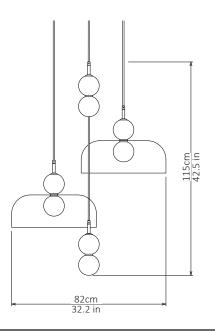
A hand spun shade suspended between two

Integrated LED
Lumens: 740lm x 4
Colour Temperature: 2700K
Dimmable: LED dimmer required

120V illumination Integrated LED Lumens: 740lm x 4

Colour Temperature: 2700K Dimmable: LED dimmer required







A hand spun shade suspended between two white glass orbs creating an echoed glow of light via the illusion of mirrored reflections.

### Echo - 6 Piece Cluster

Lamp & Shade

Dimensions cm

H 180cm x W 85cm x D 85cm

Dimensions inch

H 70.8in x W 33.4in x D 33.4in

**Material** 

Glass + Brass

**Weight** 

9 kg/19.8 lb

Finishes - metal

Brushed Brass, Brushed Nickel Blackened Steel <u>Suspension</u>

2m/79in. Cable - Black

Canopy

White Finish,

Dia 50cm/ 19.6in x 3cm/ 1.3in

Bespoke colours available. Can be inset or surface mounted.

Driver

Dimmable driver included.

240V Illumination

Integrated LED

Lumens: 740lm x 6

Colour Temperature: 2700K

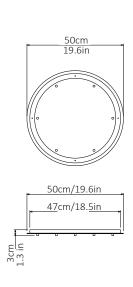
Dimmable: LED dimmer required

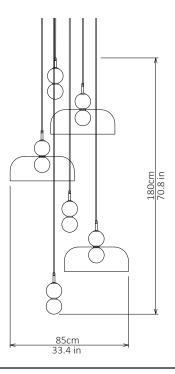
120V illumination

Integrated LED

Lumens: 740lm x 6

Colour Temperature: 2700K Dimmable: LED dimmer required







A hand spun shade suspended between two white glass orbs creating an echoed glow of light via the illusion of mirrored reflections.

### Echo - 6 Piece Cluster (Wide)

Lamp & Shade

Dimensions cm

H 85cm x W 140cm x D 140cm

**Dimensions inch** 

H 33.4in x W 55.1in x D 55.1in

Material

Glass + Brass

**Weight** 

9 kg/19.8 lb

Finishes - metal

Brushed Brass, Brushed Nickel Blackened Steel

Suspension

2m/79in. Cable - Black

Canopy

White/ Brass finish plate with Cable

Placers as required,

Dia 38cm/ 19.6in x 3cm/ 1.3in

Bespoke colours available.
Can be inset or surface mounted.

Drivor

Dimmable driver included.

240V Illumination

Integrated LED

Lumens: 740lm x 6

Colour Temperature: 2700K

Dimmable: LED dimmer required

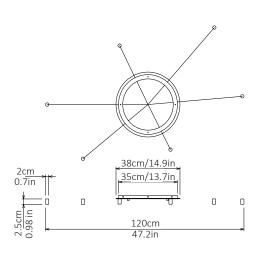
120V illumination

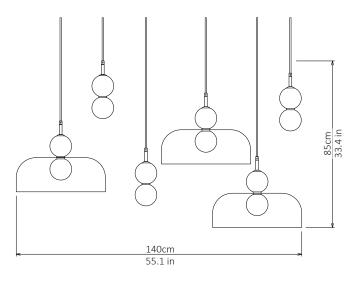
Integrated LED

Lumens: 740lm x 6

Colour Temperature: 2700K

Dimmable: LED dimmer required







white glass orbs creating an echoed glow of light via the illusion of mirrored reflections.

### Echo - 8 Piece Cluster

Lamp & Shade

Dimensions cm

H 245cm x W 90cm x D 90cm

**Dimensions inch** 

H 96.4in x W 35.4in x D 35.4in

**Material** 

Glass + Brass

Weight

Finishes - metal

Brushed Brass, Brushed Nickel **Blackened Steel** 

12 kg/ 26.4 lb

Suspension

2m/79in. Cable - Black

Canopy

White Finish,

Dia 50cm/ 19.6in x 3cm/ 1.3in

Bespoke colours available. Can be inset or surface mounted.

Driver

Dimmable driver included.

240V Illumination

Integrated LED

A hand spun shade suspended between two

Lumens: 740lm x 8

Colour Temperature: 2700K

Dimmable: LED dimmer required

120V illumination

Integrated LED

Lumens: 740lm x 8

Colour Temperature: 2700K

Dimmable: LED dimmer required

